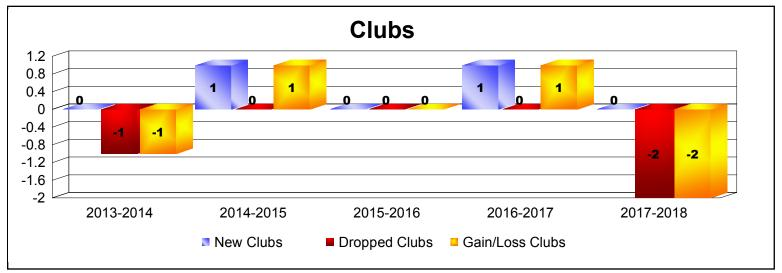
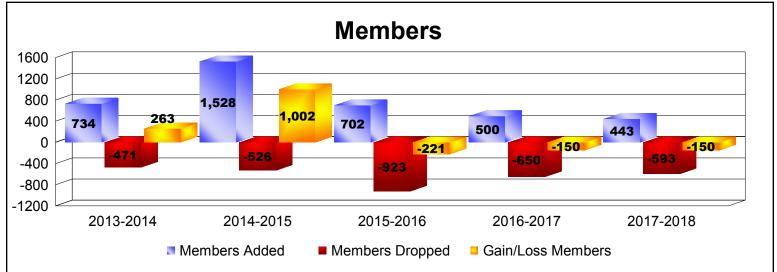
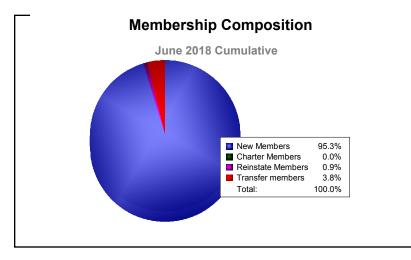
District 337 A

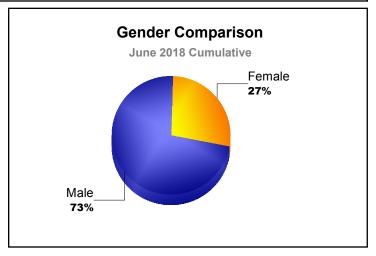
As of June 2018 Cumulative

Year	New Clubs	Dropped Clubs	Gain/ Loss Clubs	New Members	Charter Members	Reinstate Members	Transfer Members	Total Member Added	Total Members Dropped	Gain/ Loss Members
2013-2014	0	-1	-1	698	0	6	30	734	-471	263
2014-2015	1	0	1	1483	28	7	10	1528	-526	1002
2015-2016	0	0	0	688	0	7	7	702	-923	-221
2016-2017	1	0	1	442	20	28	10	500	-650	-150
2017-2018	0	-2	-2	422	0	4	17	443	-593	-150
Average	0	-1	0	747	10	10	15	781	-633	149









MBR0065 Page 1 of 1 8/27/2018 9:23:50AM